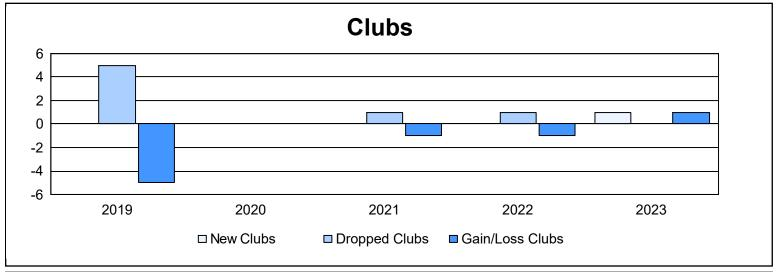
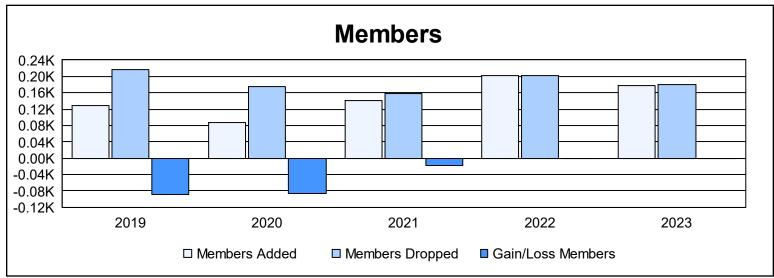
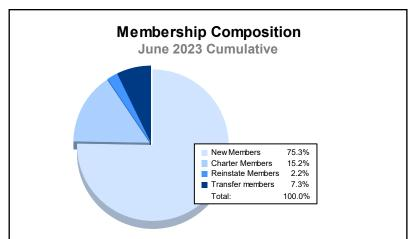
District 32 C

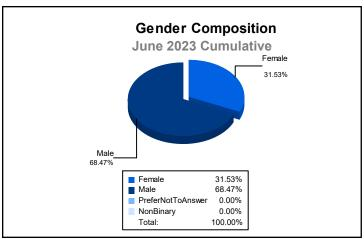
As of June 2023 Cumulative

Year	New Clubs	Dropped Clubs	Gain/ Loss Clubs	New Members	Charter Members	Reinstate Members	Transfer Members	Total Member Added	Total Members Dropped	Gain/ Loss Members
2018-2019	0	5	-5	109	0	7	13	129	217	-88
2019-2020	0	0	0	64	2	9	13	88	174	-86
2020-2021	0	1	-1	120	2	13	6	141	159	-18
2021-2022	0	1	-1	173	0	10	19	202	203	-1
2022-2023	1	0	1	134	27	4	13	178	179	-1
Average	0	1	-1	120	6	9	13	148	186	-39









MBR0065 Page 2 of 2 9/8/2023 4:14:07PM